Learning Apps



Make practicing more exciting!

LearningApps.org supports learning and teaching processes with small interactive, multimedia exercises. The exercises can be created and used very easily online. A number of templates (assignment exercises, multiple choice tests, etc.) are available. The exercises themselves do not represent complete learning units. They are intended for practicing and deepening skills (e.g. in foreign language teaching) and are not suitable for explaining complex concepts.

After logging in, you can choose between different options:

- 1. Browse existing Apps in various languages and on various topics.
- 2. Create an App
- 3. Create a collection e.g. for one of your classes
- 4. Use tutorials for in-depth information





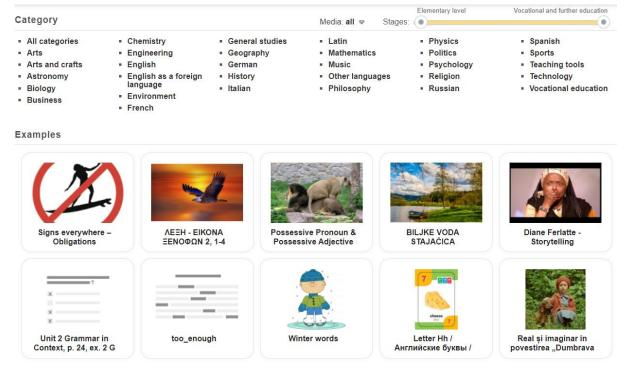




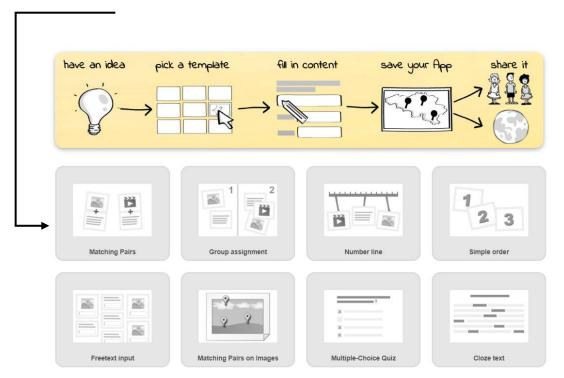
languages

Browse existing Apps to get a firs impression; there are different categories as well as states to choose from.





Create an App – pick the desired template. Making the App "Matching Pairs" will be explained in a few steps.

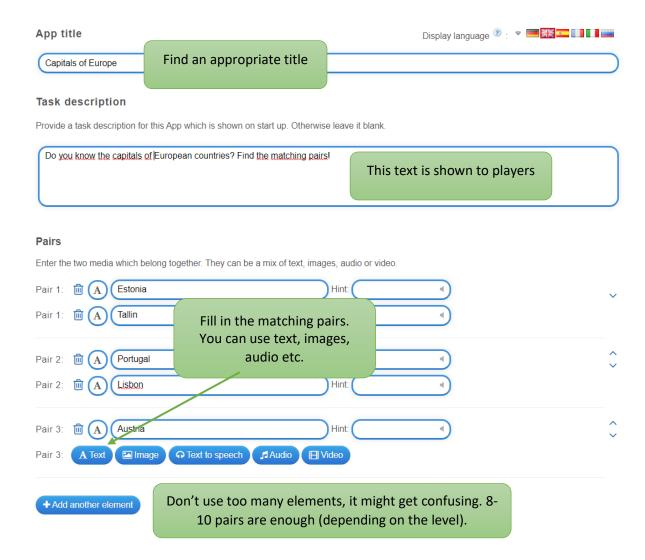








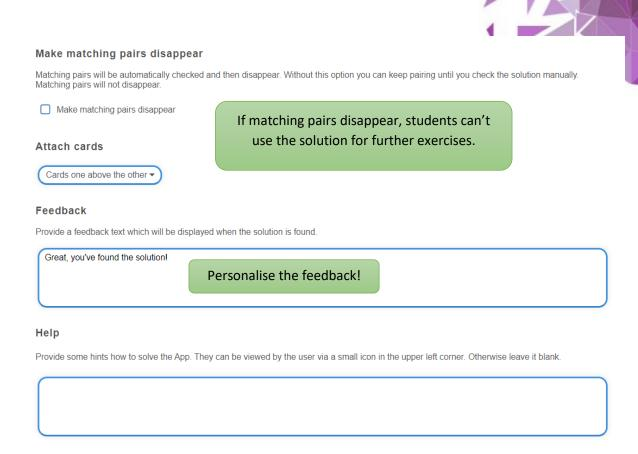




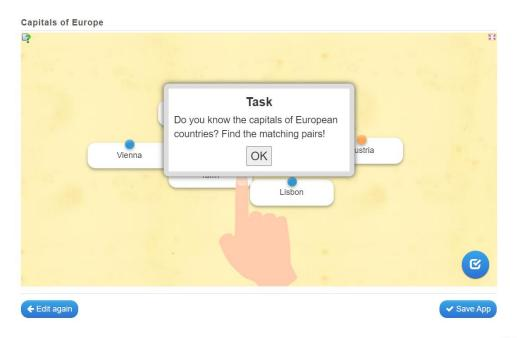








Now finish editing and see your result. You can still edit your App.



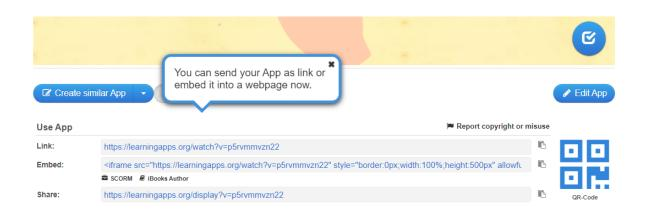








Share the link or QR-code with your students









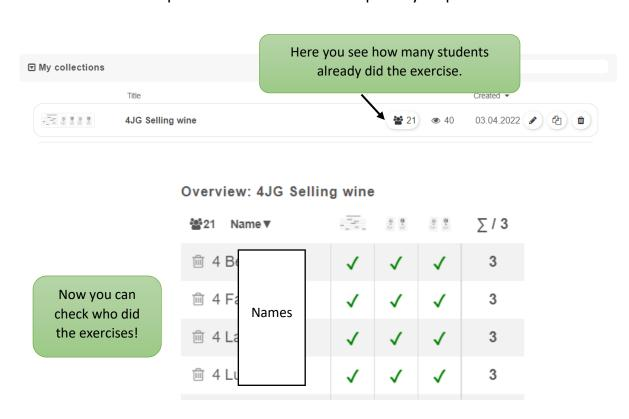


If you want to check that your students have done the Apps, you have to create a collection.

In this collection, you add the Apps your students should practice. You can also add more than one App and define the sequence if the exercises should be done in a certain order.

Collection title	Display language ② : ▼ 💹 🚟 🚾 💵 💵
Untitled	
Apps	
+ Add App	

After finishing the apps, students have to type in a name – it could also be only the first name or a special nickname to follow privacy requirements.











Tips & tricks

Find clear and structured titles for your apps in order to find them again.

There is no need to make the app public.

You can use the apps as often as you like. Students – and adults – like to play. Use apps to introduce a subject, for review at the end of a learning unit or to prepare for a test. You can always edit your apps – maybe you want to put in additional information, make them easier or more difficult or add pictures when appropriate.

Students can create their own learning units and share them with their colleagues. Give them the chance to participate!

If you want to create other types of apps, browse through existing apps to get an idea what is possible.





